# **INSTALLATION INSTRUCTIONS**

A.C.N. 0105 72 773

## LS353LED Shallow Inground with MicroAntileach™ cable

FOR OUTDOOR USE

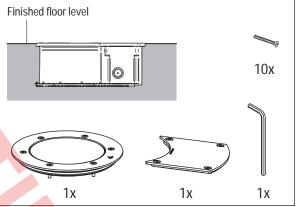
## Warranty void if not installed as per installation instructions

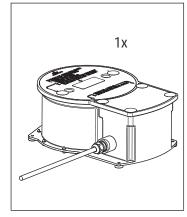


#### ISOLATE LUMINAIRE FROM POWER

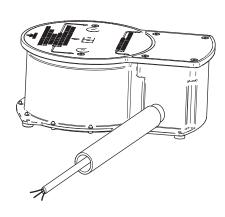
Failure to isolate power supply before installation or maintenance may result in fire, serious injury, electric shock, death and may damage the luminaire.



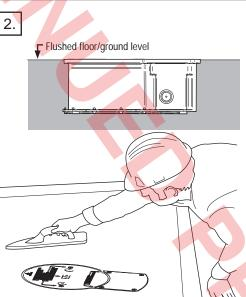


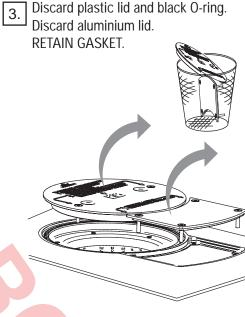


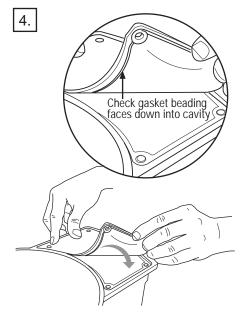
1. Connect luminaire to suitable power supply.

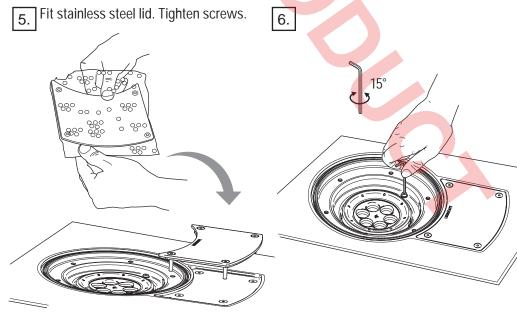


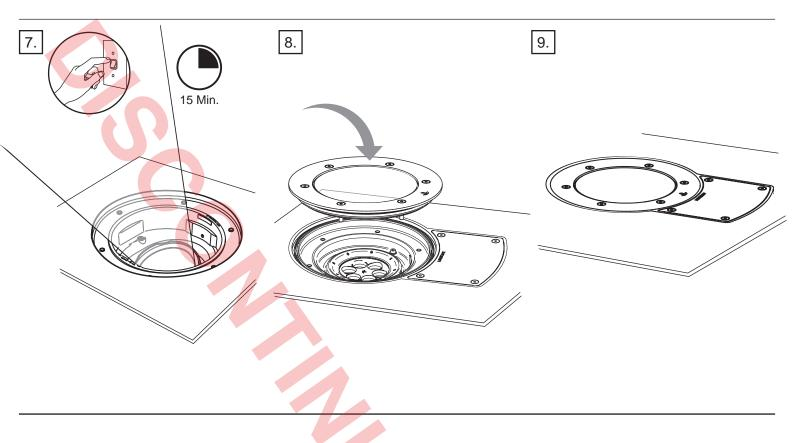
Power supply must be isolated prior to connection or disconnection of cables. Failure to do so will result in damage to the luminaire components.











Questions?
Call +61 7 3286 2299
Email sales@lumascape.com.au
www.lumascape.com.au

### SAFETY INSTRUCTIONS

WARNING - To reduce the risk of FIRE or INJURY:

- 1. Luminaires and transformers to be installed by licensed electrical contractors.
- 2. Luminaires to be used for intended purpose only.
- 3. Do not operate the luminaires with a missing or damaged parts.
- 4. Use only genuine Lumascape parts to replace damaged or missing components.
- 5. Refer to instructions for installation and operating requirements.
- 6. Ensure installation complies with local regulations

Voltage insulation test (megger) will permanently damage product and will void warranty.

SAVE THESE INSTRUCTIONS.